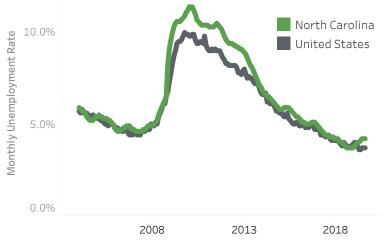
November 2019

Unemployment Rate

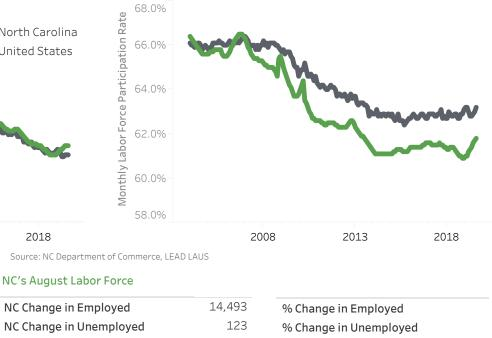


2019

4.2%

3.7%

Labor Force Participation



Job Growth Rate

August Unemployment Rate

North Carolina

United States

2018

3.7%

3.8%

August Employment & Growth Rates

Change in LFPR

2018

0.3%

4.2%

1.0%

0.0%

-2.7%

0.2%

0.9%

2.8%

400M

Monthly Employment

Change from

600M

6.4%

200M

0M

Aug '19 Average

2019

1.8%

2.4%

1.6%

61.8%

in NC's Largest Industries

Health Care and Social Services

Accommodation & Food Srvs.

Durable Goods Manufacturing

Administrative & Waste Management Professional, Scientific and Technical

Transportation, Warehouse, and Utili..

Source: NC Department of Commerce, LEAD QCEW

Retail trade

Construction

Non Durable Goods

State government

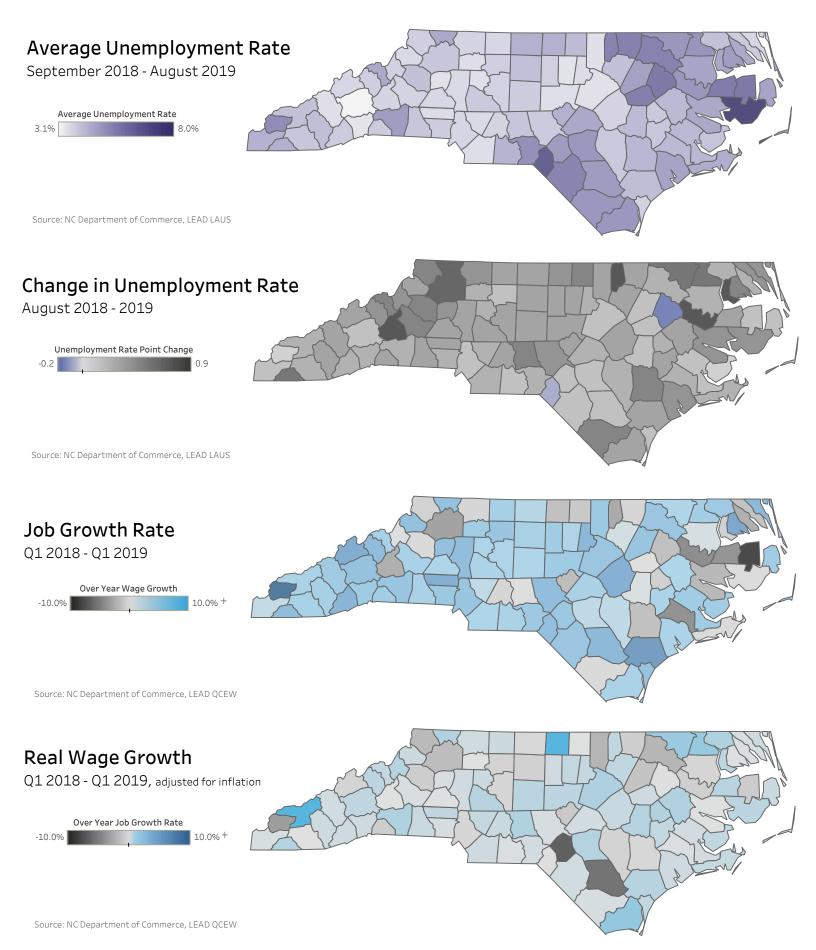
Wholesale Trade

Finance and insurance

	4.0%-	٨		
Over-the-Year Job Growth Rate	2.0%-	A	mark	hope
	0.0%-			
	-2.0% -			
	-4.0%	V		
	-6.0%-	V		
Sour	ce: NC De	2008 partment of Commerce, LEAD CES	2013	2018

	August's Job Growth	Over the Year		Private Weekly Wage	Inflation Adj Aug '18
	North Carolina	1.6%	North Carolina	\$873.96	-0.2%
AD	United States	1.4%	United States	\$961.86	1.2%

NC Labor Force Participation Rate



Summary



North Carolina's economy continued to expand and add jobs through August despite slowing job growth and international trade concerns. While both issues could lead to a turn in the business cycle, other labor market conditions don't suggest an imminent recession. The state's unemployment rate has held steady at 4.2% for the past three months and remains low in historic terms - although higher than both the US rate and those of our neighboring states. Our labor force participation rate reached a 6-year high in August - although many new entrants lacked jobs and our growth in job seekers outpaced our job creation.