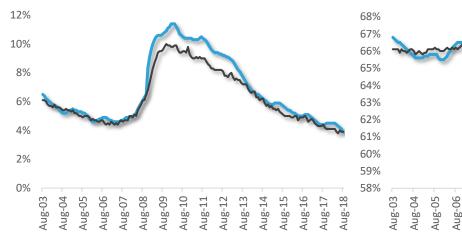
# North Carolina's Economic Quarterly

November 2018

### **UNEMPLOYMENT STATISTICS**

### **Monthly Unemployment Rate**

# Monthly Labor Force Participation Rate





North Carolina

<u>United States</u>

August 2018 = **3.9**% August 2017 = **4.4**% August 2018 = **3.9%** 

August 2017 = 4.4%

August 2018 NC Labor Force

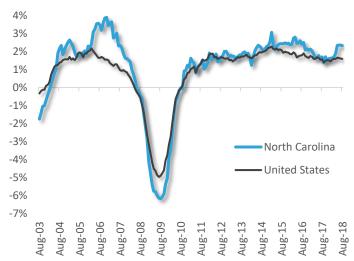
Monthly Change in Employed = 5,052 (+0.1%) Monthly Change in Unemployed = -6,492 (-3.2%)

Labor Force Participation Rate = **61.3%** (-0.1 pts)

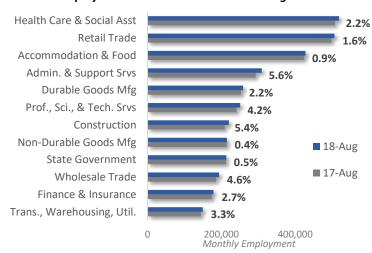
Source: NC Department of Commerce, LEAD, LAUS, Seasonally Adjusted

# NON-FARM EMPLOYMENT (JOBS)

### Year-over-Year Job Growth Rate



### **Employment & Growth Rates in NC's Largest Industries**



North Carolina
August 2018 = **2.3%**August 2017 = **1.7%** 

<u>United States</u> August 2018 = **1.6%** 

August 2017 = 1.6%

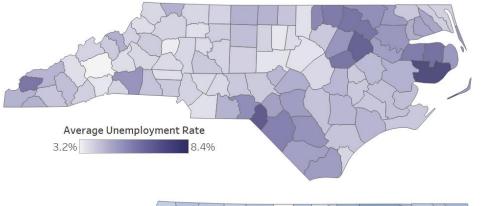
NC Avg Weekly Wage\* August 2018 = \$868.31 Change from Aug '17\* = 2.5% <u>US Avg Weekly Wage</u>\* August 2018 = \$932.12 Change from Aug '17\* = 0.8%

 $Source: NC\ Department\ of\ Commerce,\ LEAD,\ BLS,\ CES,\ Seasonally\ Adjusted$ 

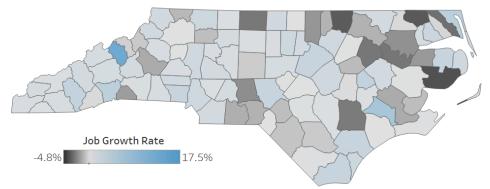


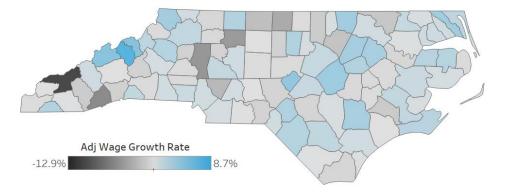
<sup>\*</sup> Wages are of private sector employers only, not seasonally adjusted, 2017 wages adjusted for inflation per CPI

### LATEST COUNTY LABOR MARKET STATISTICS



# Pct Point Change in Unemployment Rate -1.19





### **Annual Average Unemployment Rate**

September 2017-August 2018

# <u>Highest Average Unemployment Rates</u>

Hyde	8.4%
Scotland	7.7%
Edgecombe	7.4%
Tyrrell	6.8%
Halifax	6.7%
Wilson	6.7%

Source: NC Dept. of Commerce, LEAD, LAUS

### **Decline in Unemployment Rate**

August 2017-August 2018

### Smallest Unemployment Rate Decline

Caswell	-0.23
Clay	-0.34
Granville	-0.36
Cherokee	-0.39
Davie	-0.41

Source: NC Dept. of Commerce, LEAD, LAUS

### Job Growth Rate

Q1 2017- Q1 2018

### **Largest Decline in Number of Jobs**

Hyde	-4.8%
Gates	-4.6%
Warren	-4.5%
Camden	-3.8%
Martin	-3.6%

Source: NC Dept. of Commerce, LEAD, QCEW

### **Real Wage Growth Rate**

Q1 2017- Q1 2018, adjusted for inflation

### Largest Decline in Avg Real Wage

Swain	-12.9%
Transylvania	-7.1%
Iredell	-6.2%
Forsyth	-5.8%
Caswell	-4.5%

Source: NC Dept. of Commerce, LEAD, QCEW 2016 wages adjusted for inflation per CPI

### **Summary**

North Carolina's job and wage growth rates over the year are both riding higher than the U.S.'s. However, locally many NC counties have struggled to retain jobs. 33 counties had fewer jobs in the Q1 2018 than during the same period in 2017. Despite this, the unemployment rate continues to decline across the board – with August rates below 2017 levels in all 100 counties. This downward unemployment rate trend is great for workers but creates hiring difficulties for employers. The tightening labor market may have helped stabilize NC's labor force participation rate (LFPR), but hasn't been strong enough to significantly reverse the long-term declining trend. NC's August LFPR was only .2 percentage points above its low from 2013.