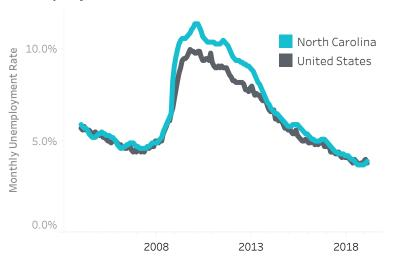
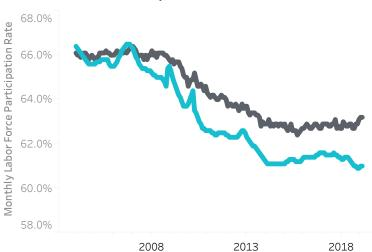
North Carolina's Economic Quarterly May 2019

Unemployment Rate



Labor Force Participation



February Unemployment Rate

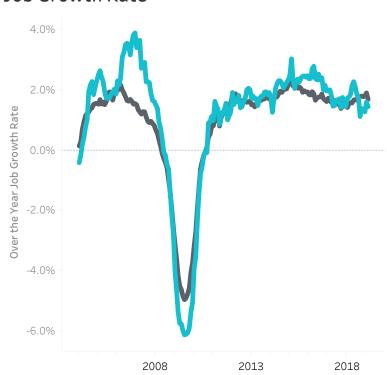
| | 2018 | 2019 |
|----------------|------|------|
| North Carolina | 4.2% | 3.9% |
| United States | 4.1% | 3.8% |

NC's February Labor Force

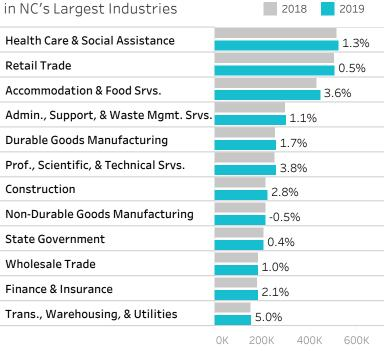
| NC Change in Employed | 8,637 |
|-----------------------------------|-------|
| NC Change in Unemployed | 3,746 |
| NC Labor Force Participation Rate | 61.0% |

| % Change in Employed | 0.2% |
|------------------------|------|
| % Change in Unemployed | 2.0% |
| Change in LFPR | 0.0 |

Job Growth Rate



February Employment & Growth Rates



February's Job Growth Over the Year



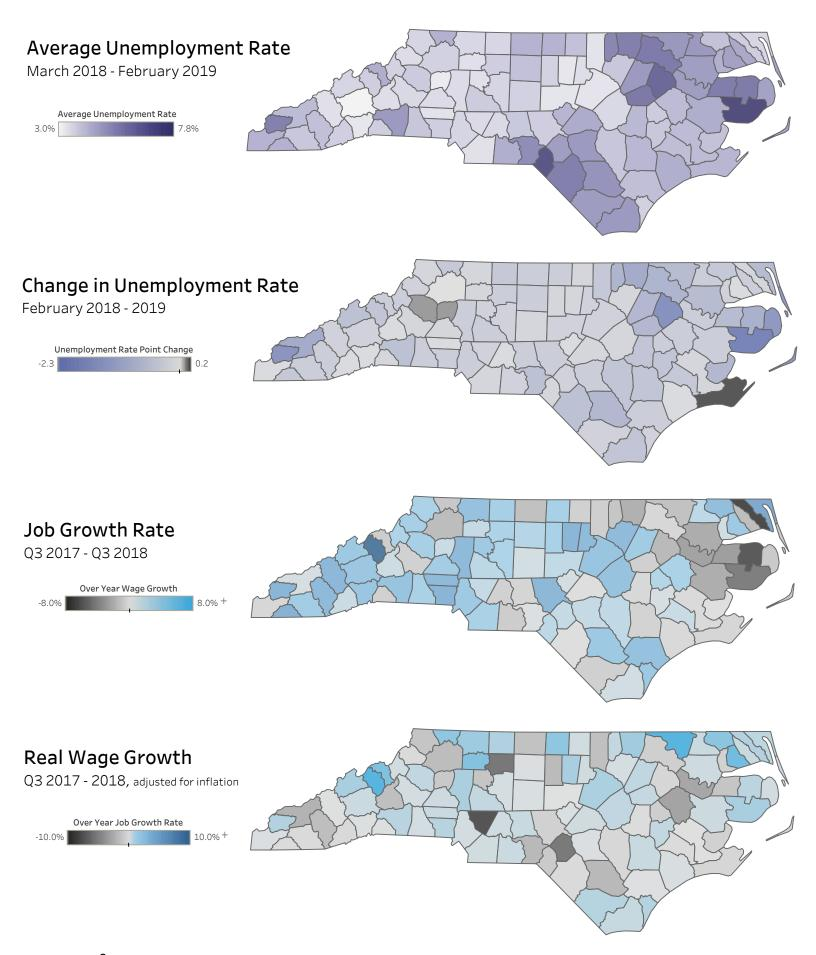
| North Carolina | 1.4% |
|----------------|------|
| United States | 1.7% |

| February '19 Avg | Change from |
|------------------|--------------|
| Weekly Wage | February '18 |
| | |

Monthly Employment

 North Carolina
 \$866.08
 -1.1%

 United States
 \$946.96
 1.3%



Summary

