LMI TUESDAYS!!!!!

Session 2: 5 Things Everyone in Workforce & Economic Development Should Know about the Unemployment Rate

May 18, 2021

Jeff Rosenthal
Senior Labor Market Analyst
NC Department of Commerce

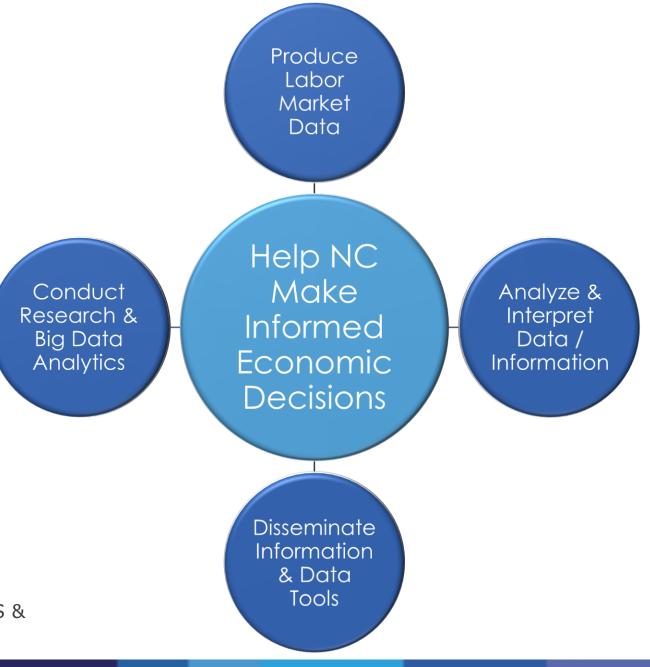
Who is LEAD?

NC's primary source of economic & labor market data, information, & analysis





Multiple sources, including state \$
Most significantly by US Dept. of Labor (BLS & ETA)



Who is LEAD?

NC's primary source of economic & labor market data, information, & analysis



Funding

Multiple sources, including state \$
Most significantly by US Dept. of Labor (BLS & ETA)

NC Economic Trends Blog:

The LEAD FEED

https://www.nccommerce.com/ news/the-lead-feed



On Twitter:



A word about measurement



1. What it is (and isn't):

It's an estimate based on those actively seeking work regardless of UI status.

Estimate based on those actively seeking work regardless of UI status

Estimate in two ways:

- 1. Based on surveys and models (more on this later).
- 2. Revised monthly and annually as we get more information.

Estimate based on those actively seeking work regardless of UI status

Unemployed: jobless, looking for job, available for work

More than just those who are receiving UI benefits:

What about people who have

- worked jobs not covered by UI?
- exhausted benefits?
- entered the labor market for the first time?
- re-entered the labor force?

Also- we have marginally attached (inc. discouraged workers) measured in <u>labor underutilization</u> at national level

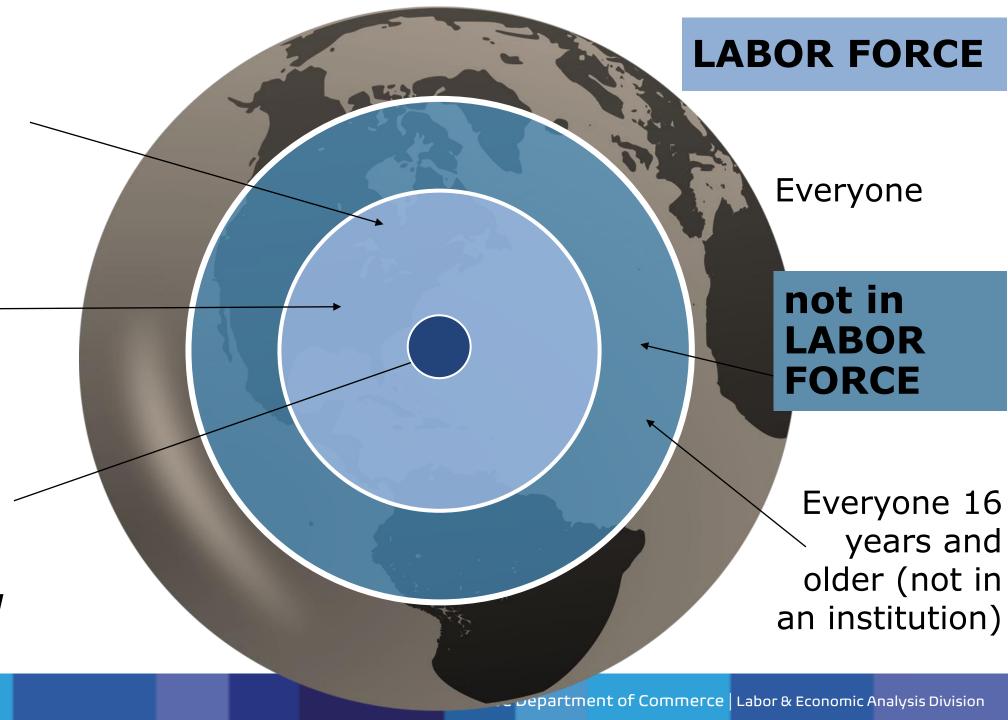
- 1. It's an estimate based on those actively seeking work regardless of UI status.
- 2. It's a key example of Labor Force Statistics

Everyone working or actively looking for work

Everyone with at least one job = **Employed** —

(full-time, part-time, perm, temp)

Everyone
without a job
but actively
looking for one
= *Unemployed*



What is the Unemployment Rate?

in other words...

People Not Working but Looking for Work# People Employed + Looking for Work

- 1. It's an estimate based on those actively seeking work regardless of UI status.
- 2. It's a key example of Labor Force Statistics
- 3. It's calculated differently based on geography level

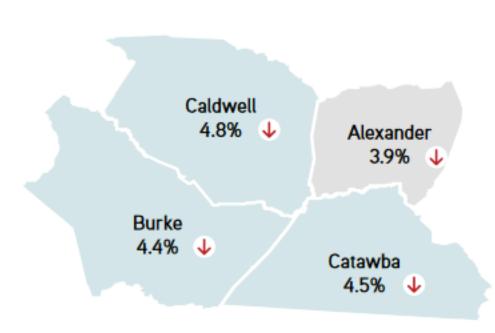
Different geographies mean different calculations

- National: Current Population Survey (CPS) (~60,000 households/year)
- State/Local: Model-based
 - State- signal-plus-noise models from CPS + Current Employment Statistics (CES) and Unemployment Insurance (UI) claims
 - Local- Handbook method using Industry Data (CES or Quarterly Census of Employment & Wages (QCEW)) via American Community Survey (ACS) and Population Estimates Program (PEP) plus UI claimants

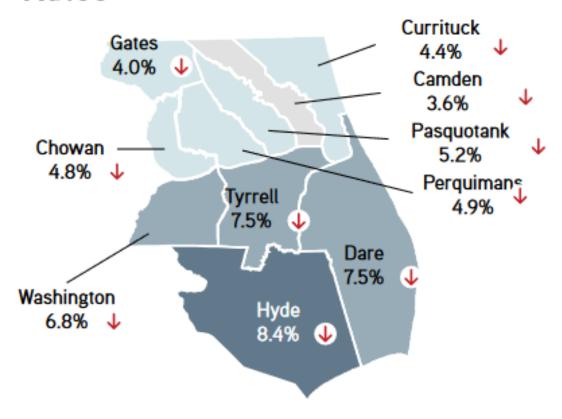
- 1. It's an estimate based on those actively seeking work regardless of UI status.
- 2. It's a key example of Labor Force Statistics
- 3. It's calculated differently based on geography level
- 4. It's comparable across areas & over time

Comparable across areas and over time

March 2021 Unemployment Rates*



March 2021 Unemployment Rates*



Source: NC Dept of Commerce: Local Area Unemployment Statistics (taken from Labor Market Overviews)

Comparable across areas and over time

Geography: North Carolina **Type:** Seasonally Adjusted

Data Type: Unemployment Rate(%) Graph Type: Original Data Value



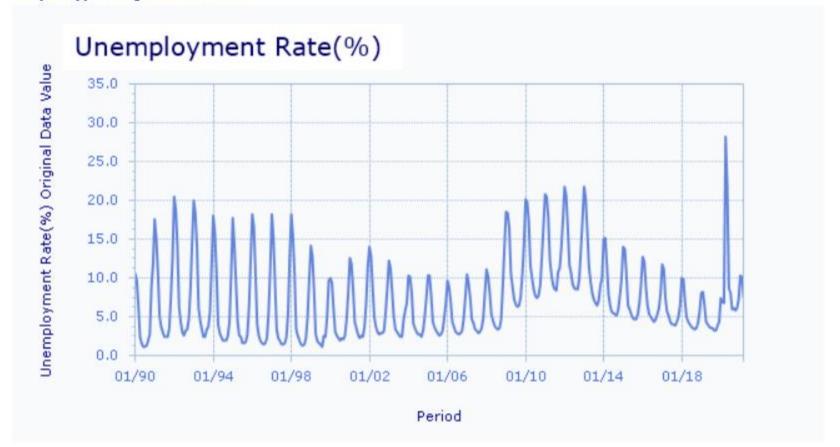
Source: NC Dept of Commerce: Local Area Unemployment Statistics (taken from D4)

Comparable across areas and over time

Geography: Dare County

Type: Unadjusted

Data Type: Unemployment Rate(%)
Graph Type: Original Data Value



Source: NC Dept of Commerce: Local Area Unemployment Statistics (taken from D4)

- 1. It's an estimate based on those actively seeking work regardless of UI status.
- 2. It's a key example of Labor Force Statistics
- 3. It's calculated differently based on geography level
- 4. It's comparable across areas & over time
- 5. It's harder to get local features of it

It's harder to get local features of it

What if you want things like unemployment rate for:

- Women Use the American Community Survey!!!
- Women aged 25-54
- Women aged 25-54 with a Bachelor's Degree
- American Indian/Alaskan Native (AI/AN) Women aged 25-54 with a Bachelor's Degree
- AI/AN Women aged 25-54 with a Bachelor's Degree whose last job was in Finance
- AI/AN Women aged 25-54 with a Bachelor's Degree whose last job was in Finance in Charlotte

- 1. It's an estimate based on those actively seeking work regardless of UI status.
- 2. It's a key example of Labor Force Statistics
- 3. It's calculated differently based on geography level
- 4. It's comparable across areas & over time
- 5. It's harder to get local features of it

Questions for Audience

- How have you used the unemployment rate at your work?
- Are there things you like/don't like about it?
- How COULD you use the unemployment rate at your work?
- What were your thoughts on how the unemployment rate played out over this past year in your area- did you think it did a decent job?
- Are there alternative measures you may want to consider to get a general view of your area?

Thank You!



Jeff Rosenthal

jeff.rosenthal@nccommerce.com





