

# LMI TUESDAYS!

Session 2023 - 5: Occupation-Wage Lookup Tool

March 7, 2023

**Chi Wong** 

**Economist** 

**NC Department of Commerce** 

#### Outline

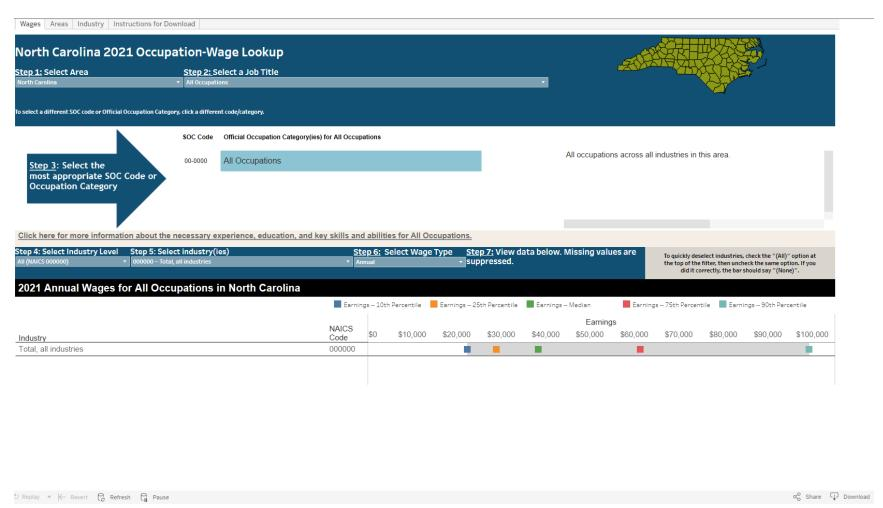
- 1. Data overview; what is OEWS?
- 2. Wage lookup tab
- 3. Area comparison tab
- 4. Industry breakdown tab
- 5. Questions

#### What is OEWS?

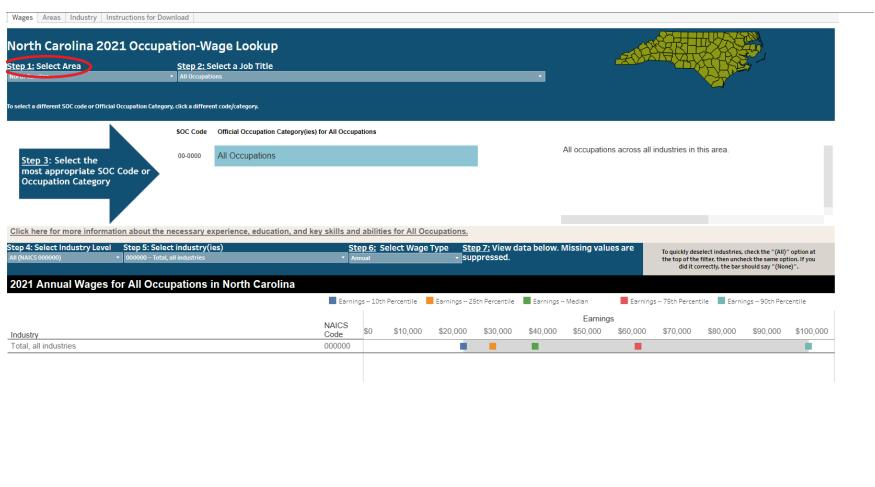
- Occupational Employment and Wage Statistics
- Levels of detail

- Where to find the data
- Accessing the tool on analytics.nccommerce.com

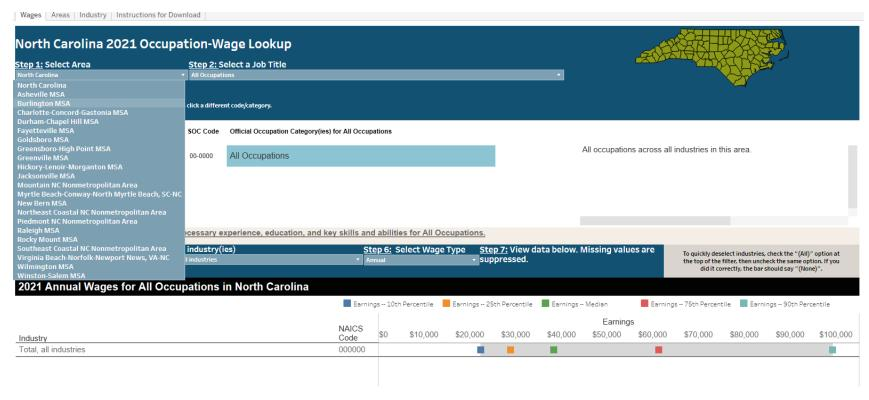
Tool Tab  Wages	Area(s) One	Occupation  Many	Industry(ies)  Many
Area	Many	One	One
Industry	Statewide only	Many	One

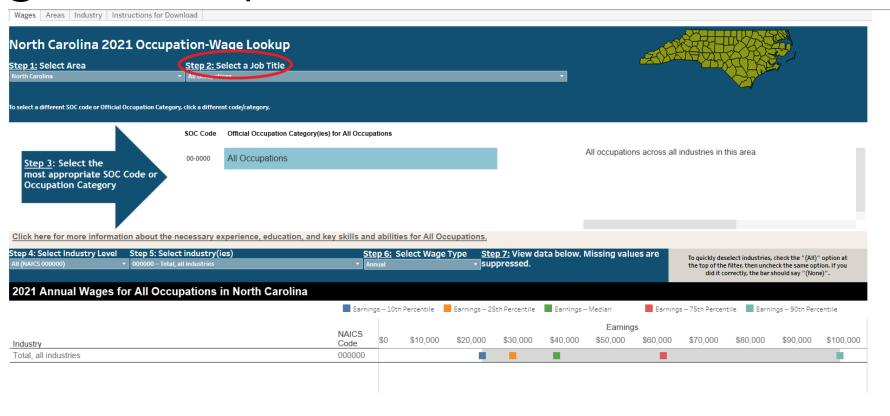


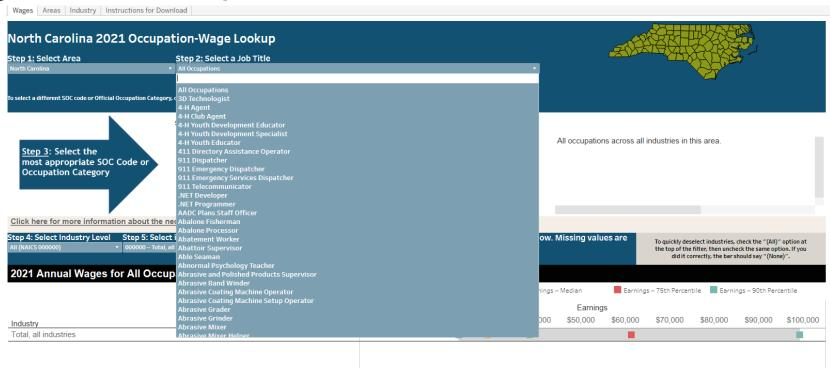
D Replay ▼ ← Revert 🔓 Refresh 🔓 Pause

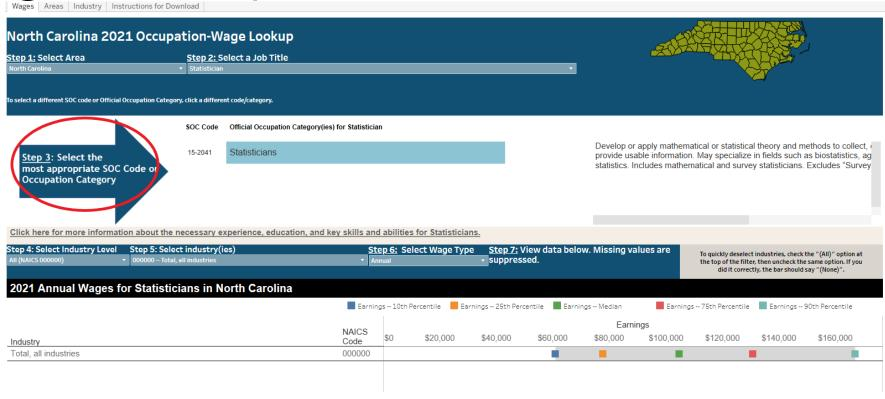


oc Share ↓ Download

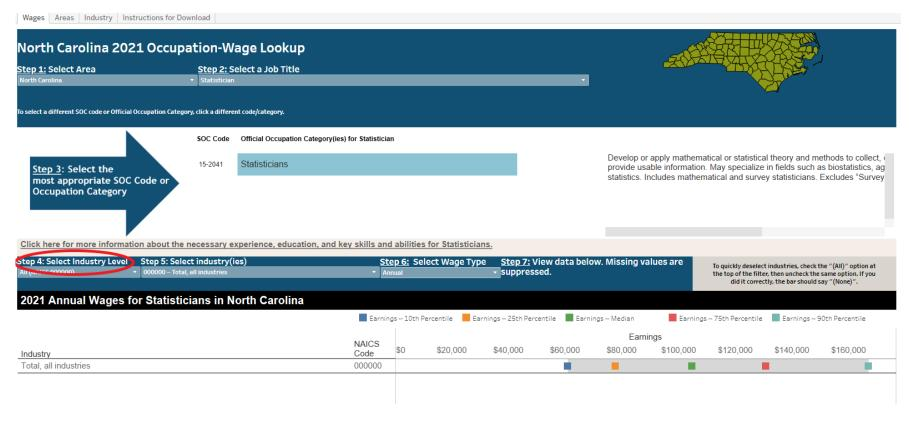




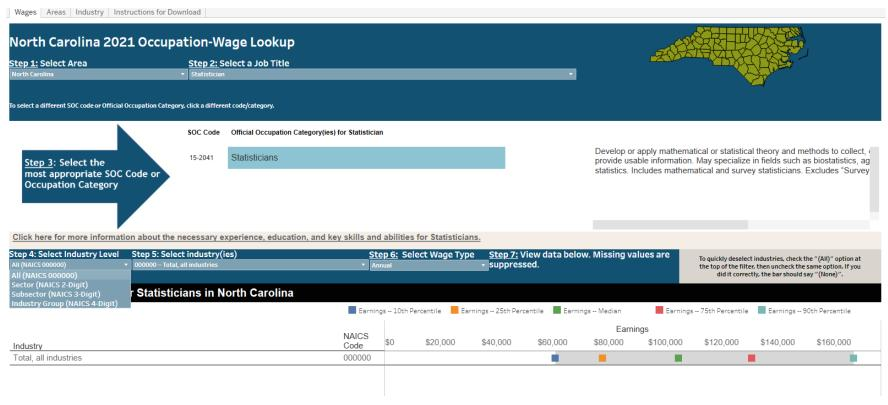


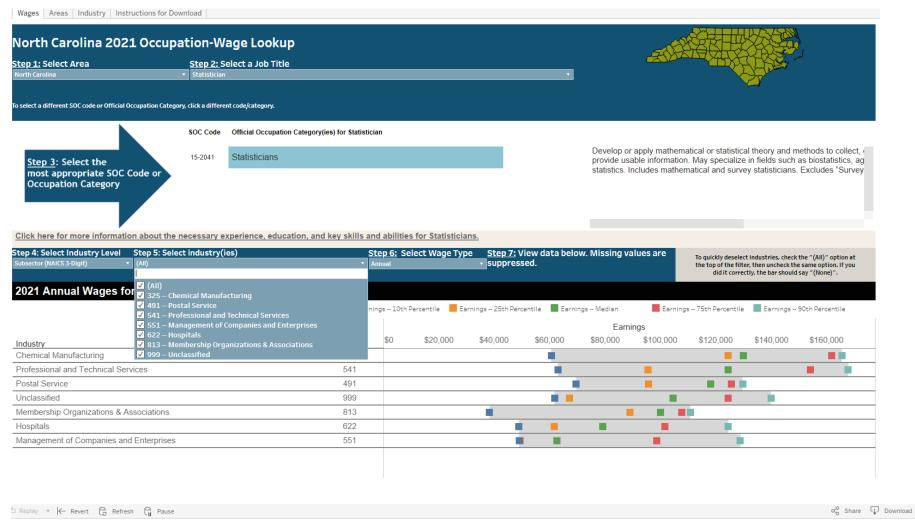


Ď Replay ▼ (← Revert 🕝 Refresh 🖓 Pause



Deplay ▼ ← Revert 🖟 Refresh 🔓 Pause







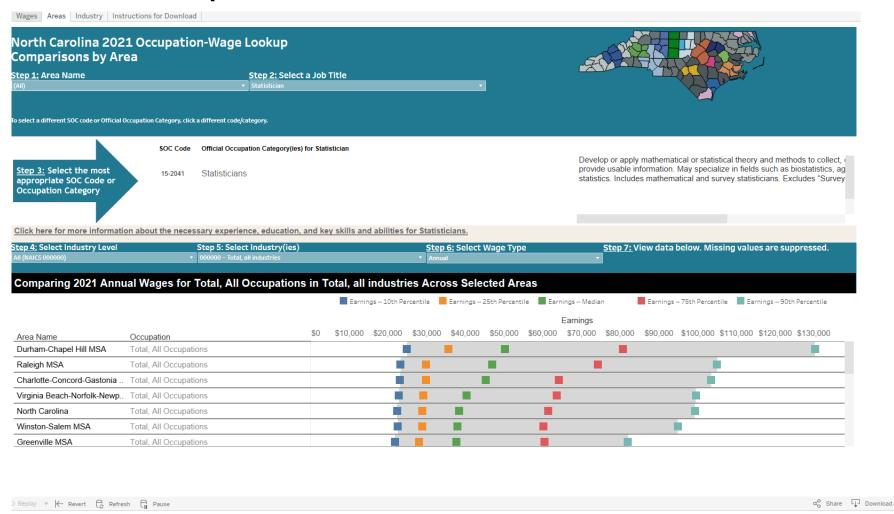
15



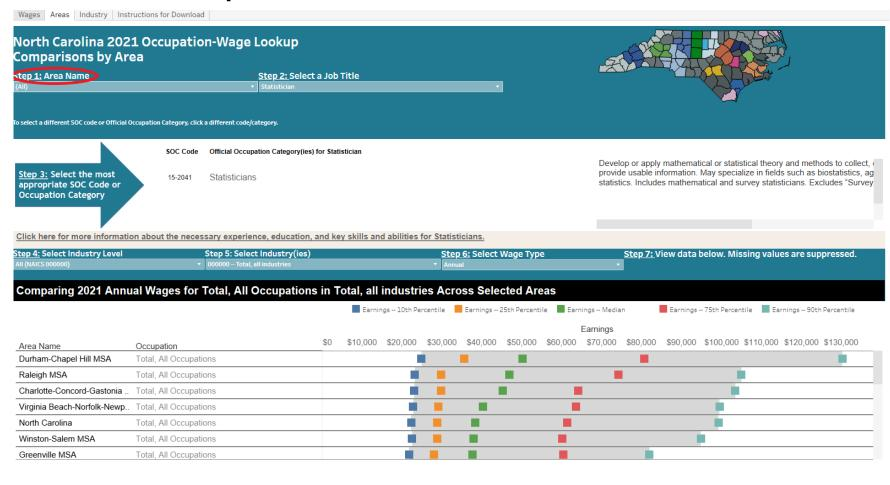


Industry	NAICS Code	Employment	Share of industry employment	Earnings 10th Percentile	Earnings 25th Percentile	Earnings M
Chemical Manufacturing	325	70	0.2%	\$60,680	\$124,550	\$127,580
Professional and Technical Services	541	940	0.3%	\$62,980	\$95,570	\$124,820
Postal Service	491	10	0.0%	\$69,580	\$95,740	\$109,270
Unclassified	999	80	0.0%	\$61,800	\$67,160	\$101,550
Membership Organizations & Associations	813			\$38,340	\$89,100	\$90,990
Hospitals	622	90	0.0%	\$48,960	\$61,710	\$86,780
Management of Companies and Enterprises	551	150	0.2%	\$49,080	\$49,560	\$78,800

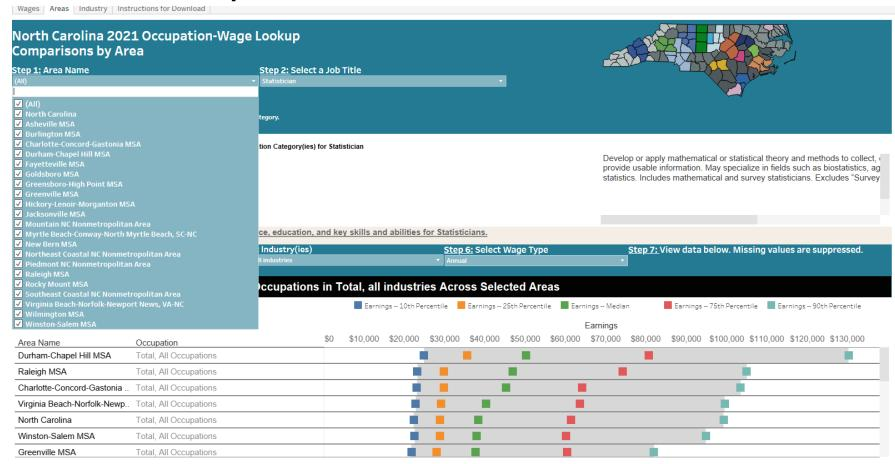
Tool Tab	Area(s)	Occupation	Industry(ies)
Wages	One	Many	Many
Area	Many	One	One
Industry	Statewide only	Many	One



D Replay V Revert C Refresh Pause




o Share ↓ Download

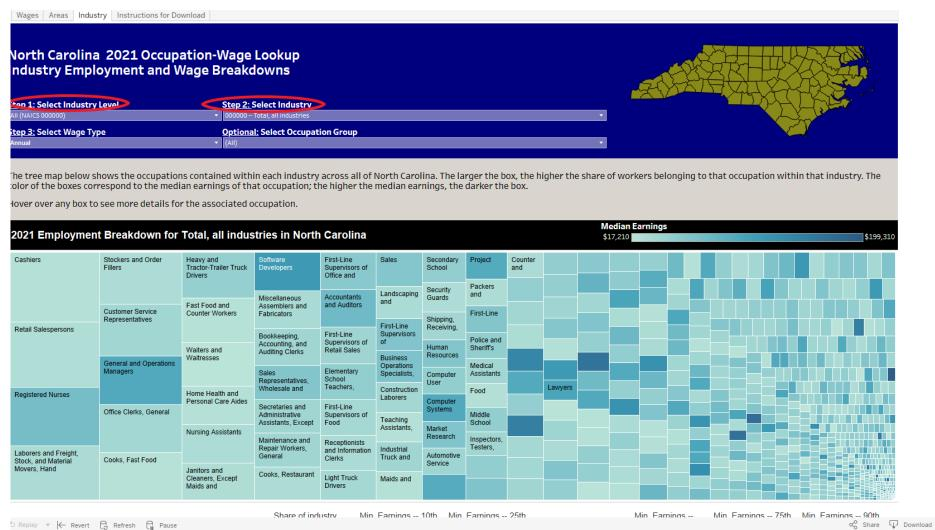


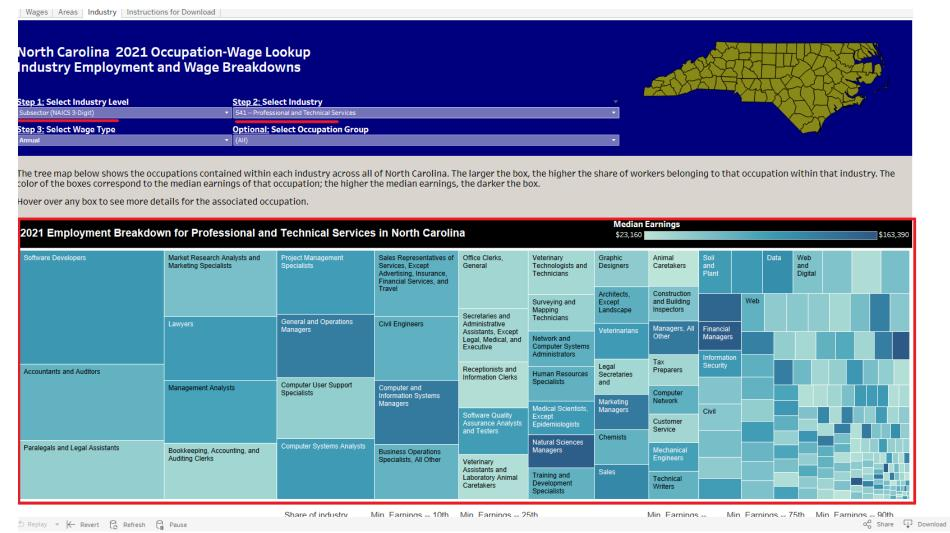
D Replay ▼ ├─ Revert 🕝 Refresh 🗇 Pause

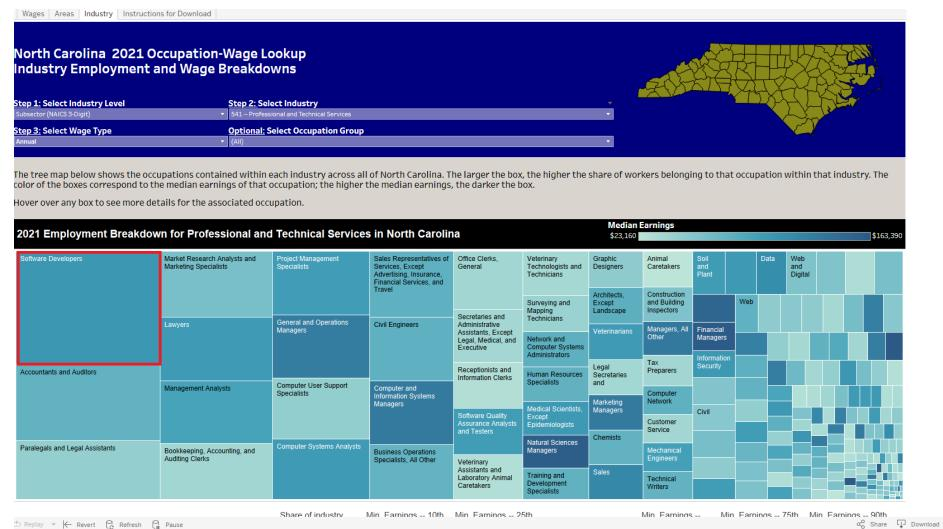


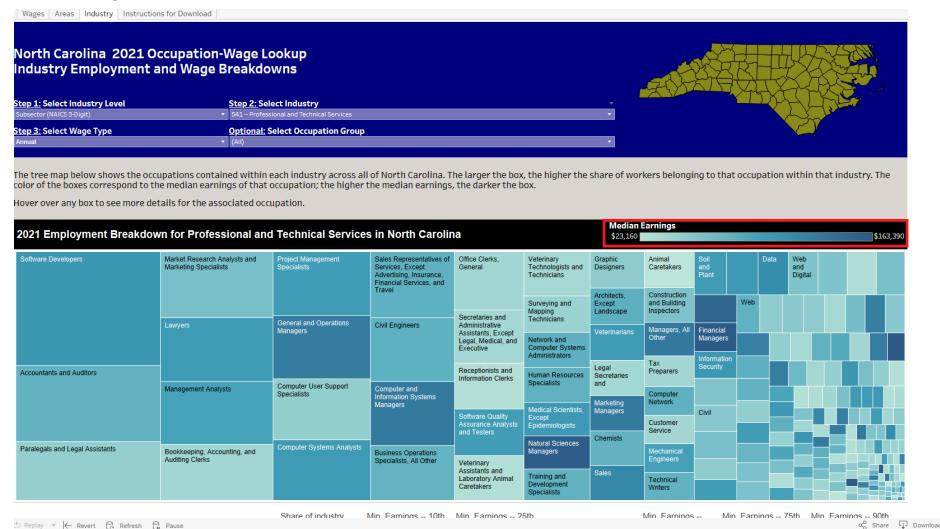


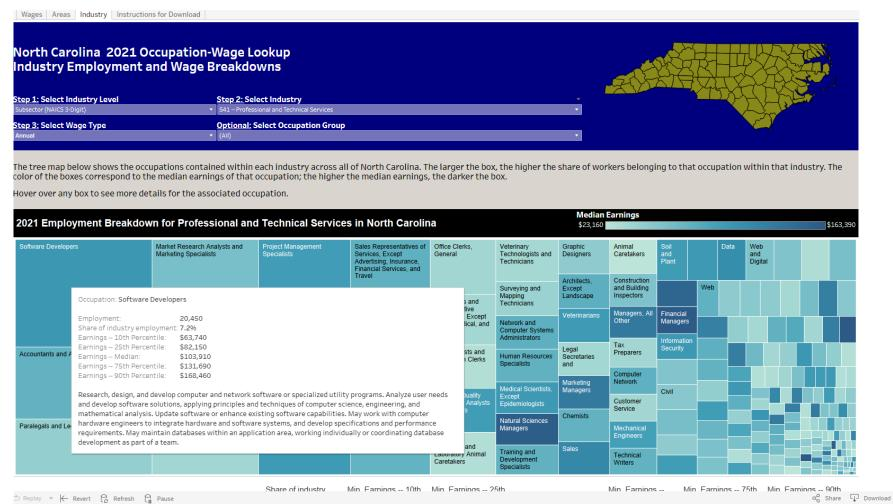
Tool Tab	Area(s)	Occupation	Industry(ies)
Wages	One	Many	Many
Area	Many	One	One
Industry	Statewide only	<mark>Many</mark>	<mark>One</mark>














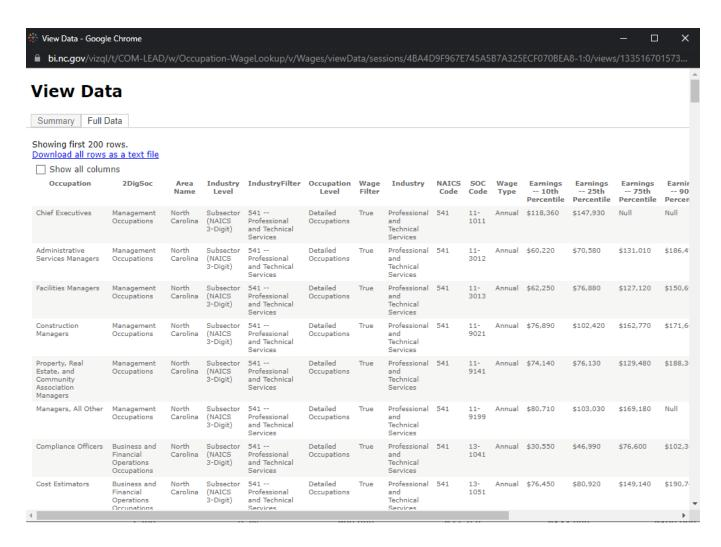
Occupation	= Employment	Share of industry employment	Min. Earnings 10th Percentile	Min. Earnings 25th Percentile
Software Developers	20,450	7.2%	\$63,740	\$82,150
Accountants and Auditors	13,680	4.8%	\$48,750	\$60,980
Paralegals and Legal Assistants	10,600	3.7%	\$29,260	\$36,890
Market Research Analysts and Marketin	g 9,310		\$42,580	\$48,710
Lawyers	9,010	3.2%	\$50,040	\$73,490
Management Analysts		3.1%	\$46,890	\$63,970
Bookkeeping, Accounting, and Auditing	Cl 7,870	2.8%	\$29,380	\$35,650
Project Management Specialists	7,740	2.7%	\$57,420	\$76,780
General and Operations Managers	7,700	2.7%	\$60,680	\$77,750

Occupation =	Employment	Share of industry employment	Min. Earnings 10th Percentile	Min. Earnings 25th Percentile	Min. Earnings Mean	Min. Earnings Median	Min. Earnings 75th Percentile	Min. Earnings 90th Percentile
Software Developers	20,450	7.2%	\$63,740	\$82,150	\$116,380	\$103,910	\$131,690	\$168,460
Accountants and Auditors	13,680	4.8%	\$48,750	\$60,980	\$84,200	\$76,970	\$100,650	\$131,570
Paralegals and Legal Assistants	10,600	3.7%	\$29,260	\$36,890	\$47,680	\$46,770	\$59,120	\$62,990
Market Research Analysts and Marketing	9,310	3.3%	\$42,580	\$48,710	\$76,000	\$63,460	\$96,230	\$127,820
Lawyers	9,010	3.2%	\$50,040	\$73,490	\$127,940	\$100,660	\$164,670	
Management Analysts	8,850	3.1%	\$46,890	\$63,970	\$101,450	\$93,050	\$130,840	\$162,140
Bookkeeping, Accounting, and Auditing Cl.	7,870	2.8%	\$29,380	\$35,650	\$42,740	\$38,180	\$48,340	\$60,360
Project Management Specialists	7,740	2.7%	\$57,420	\$76,780	\$100,630	\$97,950	\$127,110	\$155,450
General and Operations Managers	7,700	2.7%	\$60,680	\$77,750	\$144,000	\$129,290	\$193,420	
Computer User Support Specialists	7,450	2.6%	\$28,830	\$32,330	\$49,860	\$47,130	\$60,840	\$78,340
Computer Systems Analysts	7,320	2.6%	\$62,390	\$79,510	\$102,820	\$101,000	\$123,720	\$132,470
Sales Representatives of Services, Except	6,900	2.4%	\$29,720	\$48,640	\$95,690	\$79,200	\$129,120	\$165,960





Replay Favert Revert Refresh Refresh



Tool Tab	Area(s)	Occupation	Industry(ies)
Wages	One	One	Many
Area	Many	One	One
Industry	Statewide only	Many	One

Chi Wong

Chi.wong@commerce.nc.gov