LMI TUESDAYS!!!!!

Session 2023-1: Back to the Beginning: What is LMI and How Should I use it?

January 3, 2023

Jeff Rosenthal

Manager, Occupational Analysis Team NC Department of Commerce

Jamie Vaughn

Senior Analyst for Market Intelligence NC Department of Commerce

We started with four questions

Who are we? Why are we doing this? What's the culture? What is LMI, exactly?



NC DEPARTMENT of COMMERCE LABOR & ECONOMIC ANALYSIS

LEAD TEAMS

County Tier Designations, ED Grant Report, County Annual Wages (JDIG), Star Jobs, NCcareers.org, LMI Tools & Publications

Economic & Policy Analysis Data Analytics & Research Big Data Analysis, Program Evaluation, Analytic Dashboards, Longitudinal Data System (Common Follow-up System, NCTOWER)

Data Collection & Production: Monthly Unemployment Rates, Industry Employment & Wages, Employment Statistics & Analysis

Occupational Employment & Wages, Employment Projections



SAMPLE LIST OF PRODUCTS AND TOOLS



Why are We Doing This?

- To help people, of course!
- To learn from people, of course!
- Build Community (and Social Capital) and develop ongoing resource

What's the Culture?

We will build norms

- Layout of sessions
- Code of Conduct

What's the Culture?

- Layout of sessions
 - Time- 1st and 3rd Tuesdays at 11.30
 - 1st Part will be short session (15-20 minutes) that will cover a different substantive topic each time
 - 2nd part will be wide open question and answer period
 - Please no personally identifiable information (PII)

What's the Culture?

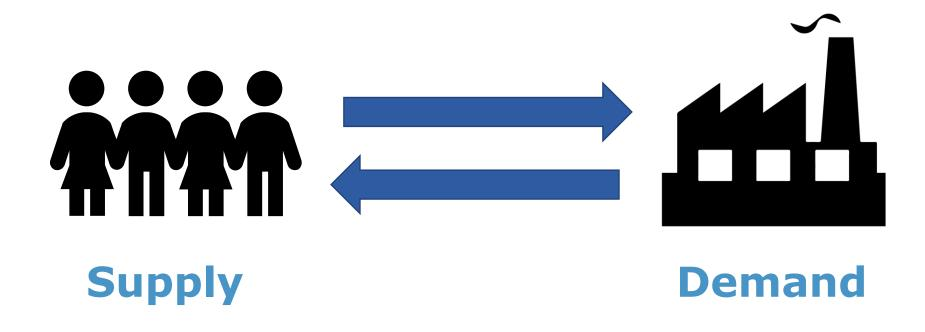
- Code of Conduct
 - We will be respectful of each other
 - This will not be unidirectional
 - Community
 - LEAD will lead, but doesn't always have all the answers (instantly at their fingertips)
 - We would love to do sessions on topics of YOUR interest, not just ours.

What is LMI, Exactly?

NC Department of Commerce | Labor & Economic Analysis Division

What is LMI, Exactly?

Labor Market Information



NC Department of Commerce | Labor & Economic Analysis Division

Why LMI?

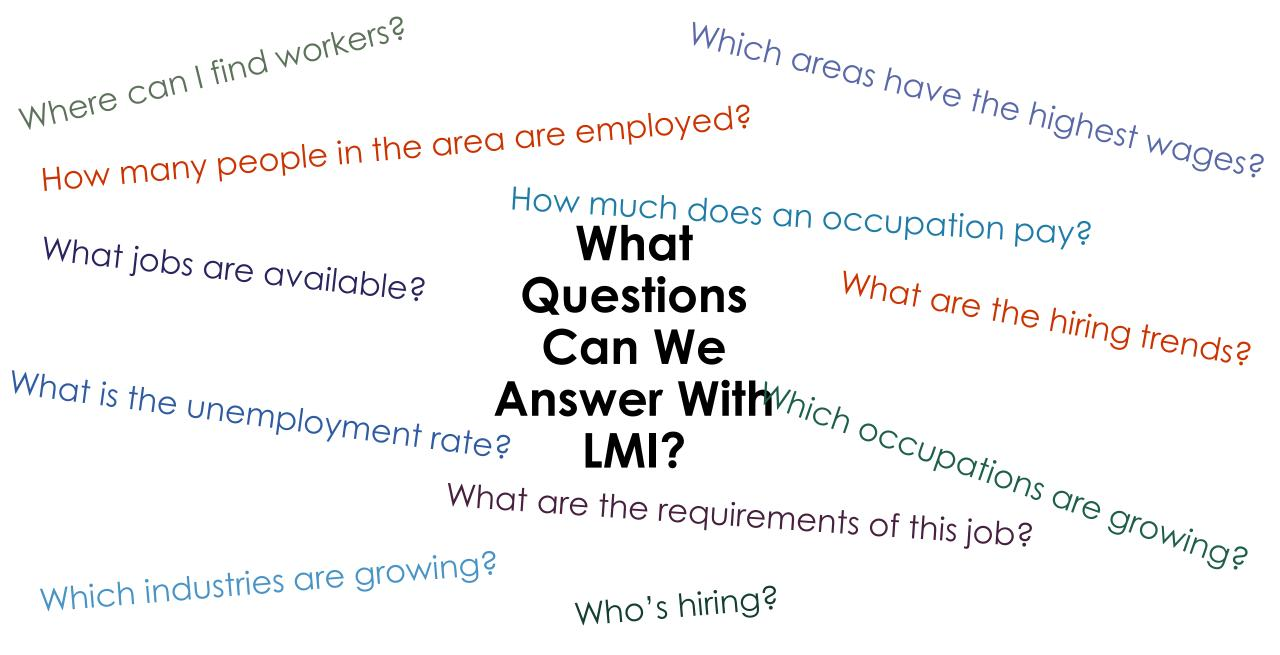
We need to understand our world and economic situation for a lot of people.

Sociology 101

Context Matters

Sociological Imagination: History Impacts Biography

Social Research and Systematically-Considered Data is Way to Examine our World



Considerations for analysis

Which areas (or industries) have the highest wages?

- Need to consider what we mean by area (or industry)
- Need to think about why they may have higher wages
 - Types of Industries (groups of companies)?
 - Types of Area?
 - Types of Occupations (groups of jobs)?
 - Anything else?
- How are we going to measure this?
 - Talk to our friends?
 - Guess?

Industry

The Dew Drop Bar

Ocean's 11 Casino Hotel

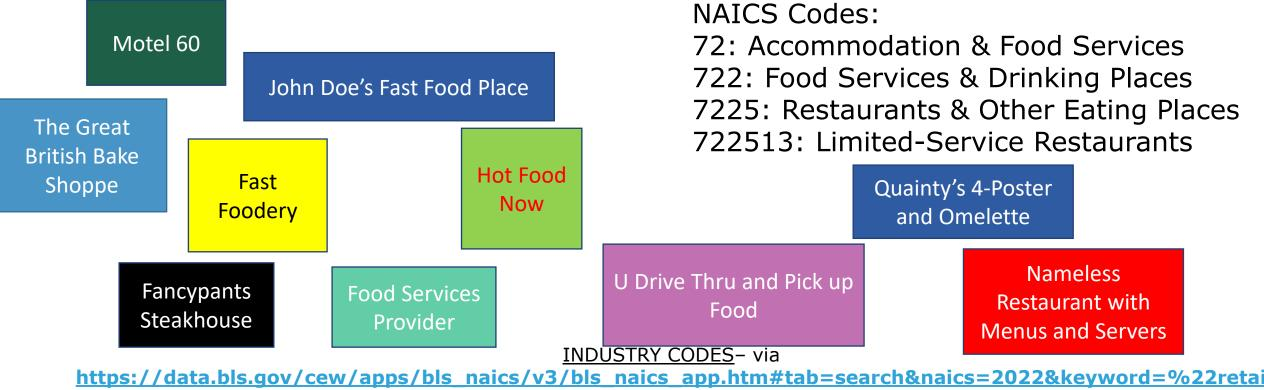
Firm: Company

Jersey Style Diner

Establishment: Company at a location

Food Truckery!

Industry: group of organizations in similar product or service markets



lers%22&searchType=indexes&filter=6_filter&sort=text_asc&resultIndex=0

Occupation

Aggregation of jobs based on similar tasks

Jobs: Cashier, Cook, Manager



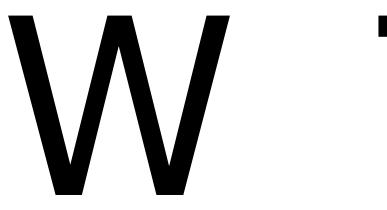
Occupations (SOC) Cashier:

41-0000 Sales & Related Occupations

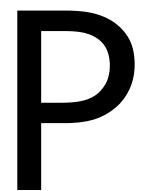
OCCUPATION CODES- via https://www.bls.gov/soc/2018/home.htm

Acronym for Analysis as Help! (for LMI)

AAH! LMI!







What

Work Structures (Industry, Occupation) or Labor Force Statistics

Time

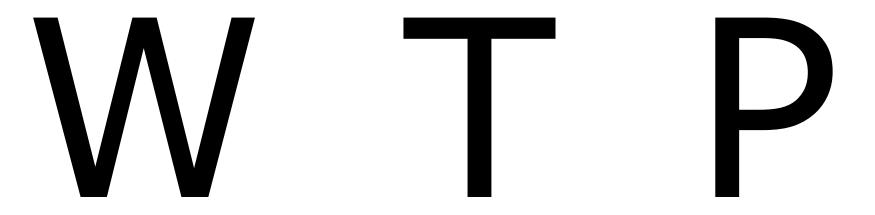
Trend, Current, Real Time, Projections

Place

Geography (Nation, State, County, WDB, PZ, etc.)

Acronym for Analysis as Help! (for LMI)

Which Industries Have the Highest Wages?



What

Average Weekly Wage by Industry

Time

Likely current, but can see from past.

Place

Geography (Nation, **State**, County, WDB, PZ, etc.)

To Get Industry Data (QCEW): D4 https://d4.nccommerce.com/

Industry Wages for Latest Time Period (when we began) (2020 Q3), Region: North Carolina

Context	Industry	Average Weekly Wage 2020q3	Average Weekly Wage 2022q2	% Change
Star Wars	811 Repair and Maintenance	\$864.12		
Arrested Development	2361 Residential Building Construction	\$1,179.81		
Arrested Development	7225 Restaurants and Other Eating Places	\$353.03		
Other	000000- Total, All Industries	\$1,039.18		

To Get Industry Data (QCEW): D4 https://d4.nccommerce.com/

Industry Wages for Latest Time Period (2022 Q2), Region: North Carolina

Context	Industry	Average Weekly Wage 2020q3	Average Weekly Wage 2022q2	% Change
Star Wars	811 Repair and Maintenance	\$864	\$956	10.6%
Arrested Development	2361 Residential Building Construction	\$1,180	\$1,291	9.4%
Arrested Development	7225 Restaurants and Other Eating Places	\$353	\$419	18.7%
Other	00000- Total, All Industries	\$1,039	\$1,161	11.7%

The Takeaways

- We seek to build a respectful community that helps understand the economy and data so we can help people and organizations of North Carolina thrive!
- Labor Market Information (LMI) helps us learn about the economic and demographic context we live within.
- When we look to analyze data, it helps to have a procedure to consider: What. Time. Place.
- Different industries pay different wages.

Your Questions

• FillIn

Next Session:

Session 2023-2: Introduction to NC Economy Watch

With Special Guests: Andrew Berger-Gross and Jonathan Guarine



NC DEPARTMENT of COMMERCE LABOR & ECONOMIC ANALYSIS

NC Department of Commerce | Labor & Economic Analysis Division

Thank You!

Jeff Rosenthal



jeff.rosenthal@commerce.nc.gov

Jamie Vaughn

jamie.vaughn@commerce.nc.gov



Follow us on Twitter...

@LeadNC **#** @CareersInNC