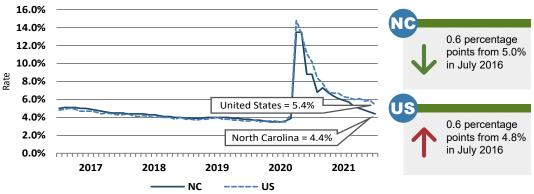
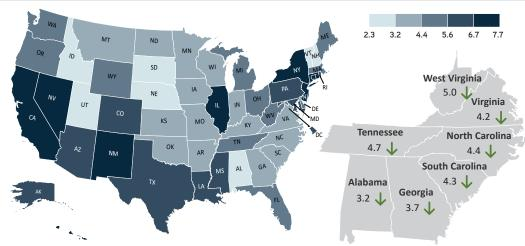
# ΝC ΤΩΟΔΥ

July brought another month of solid job gains in North Carolina. Employers continued to advertise a record-high number of job openings while labor force participation dipped further. Residential building activity remained near a multiyear high despite slowing somewhat from the frenzied pace of spring 2021. Business contacts surveyed by the Richmond Fed expect conditions in the Carolinas to improve over the next six months.

#### **Unemployment Rate Trend**



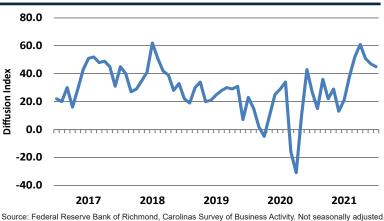
#### Unemployment Rate Comparison



#### **Expected Future Business Conditions**

Diffusion Index

NC/SC This is an index of expected business conditions over the next six months based on a survey of contacts in the Carolinas. A positive number reflects expected growth, while a negative number reflects expected decline.



# Julv 2021

# Monthly Dashboard\*



0.6% over the month

1 22.0% over the year Source: United States Census Bureau Note: Includes multiple-unit housing

#### **Job Openings**

5.6% over the month

84.5% over the year

Source: LEAD: The Conference Board Note: June 2021 data most current available at time of release.

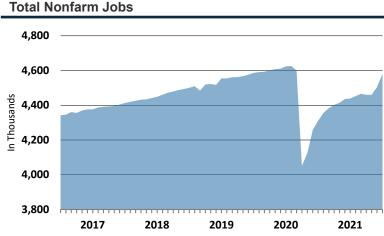
#### **Manufacturing Hours Worked**

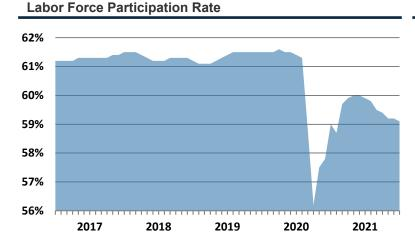
1.3% over the month 3.0% over the year

Note: Not Seasonally Adjusted

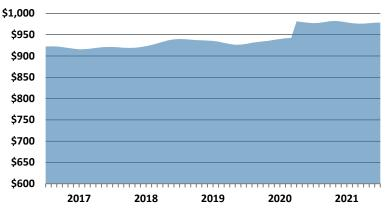
\*All data produced in this publication are based off July 2021 figures, are generated by LEAD, and have been seasonally adjusted and/o smoothed unless otherwise stated. Dollar amounts have been adjusted for inflation using the Consumer Price Index

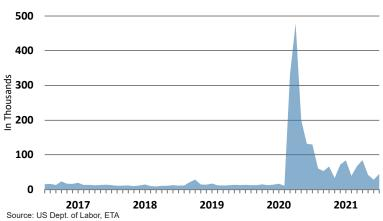
NC Department of Commerce | Labor & Economic Analysis Division | 919.707.1500 | lead@nccommerce.com





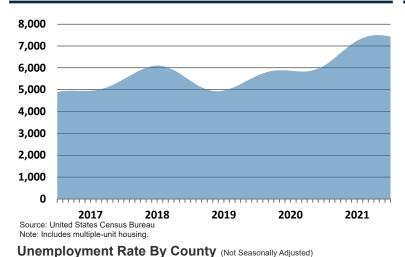
# Average Real Weekly Earnings (Private Nonfarm Sector)



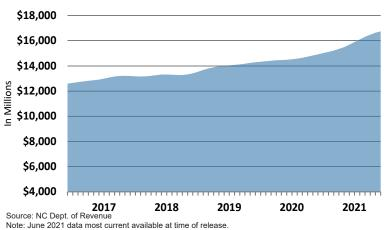


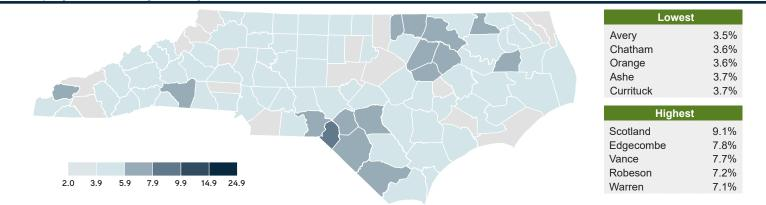
Initial Unemployment Insurance Claims (Not Seasonally Adjusted)

### **Residential Building Permits**



## Real Taxable Retail Sales





\*All data produced in this publication are based off July 2021 figures, are generated by LEAD, and have been seasonally adjusted and/or smoothed unless otherwise stated. Dollar amounts have been adjusted for inflation using the Consumer Price Index.