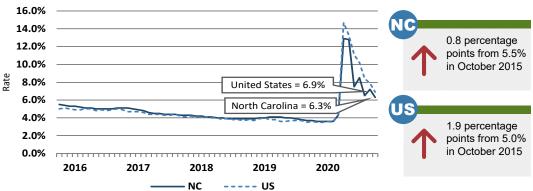
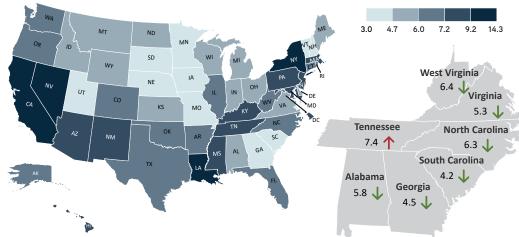
ΝC ΤΩΟΔΥ

North Carolina continues to keep pace with the national growth trend, with a net gain of 26,400 jobs in October. The labor market is improving as unemployment trends downward and labor force participation trends upward; however, the number of people with jobs still remains below pre-pandemic levels. Business contacts surveyed by the Richmond Fed expect conditions in the Carolinas to continue improving over the next six months.

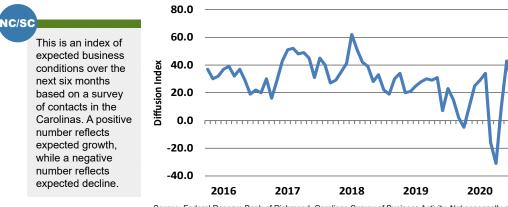
Unemployment Rate Trend



Unemployment Rate Comparison



Expected Future Business Conditions



Source: Federal Reserve Bank of Richmond, Carolinas Survey of Business Activity. Not seasonally adjusted.

*All data produced in this publication are based off October 2020 figures, are generated by LEAD, and have been seasonally adjusted and/or

An oata produced in this publication are based of October 2020 figures, are generated by LEAD, and have been seasonally adjusted a smoothed unless otherwise stated. Dollar amounts have been adjusted for inflation using the Consumer Price Index.

October 2020

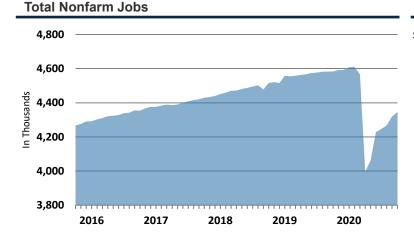
Monthly Dashboard*



Manufacturing Hours Worked

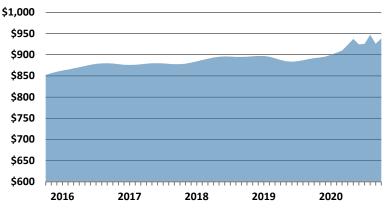
0.7% over the month

1.5% over the year Note: Not Seasonally Adjusted

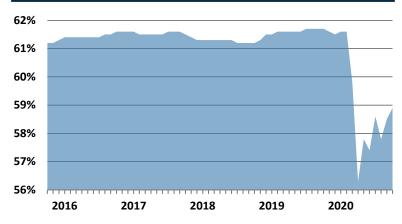


Average Real Weekly Earnings (Private Nonfarm Sector)

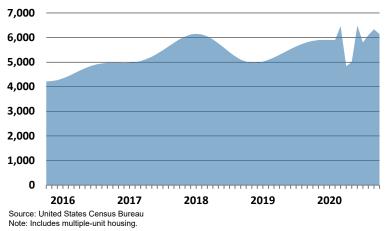
Initial Unemployment Insurance Claims



Labor Force Participation Rate



Residential Building Permits



Unemployment Rate By County (Not Seasonally Adjusted)

Real Taxable Retail Sales

2016

600

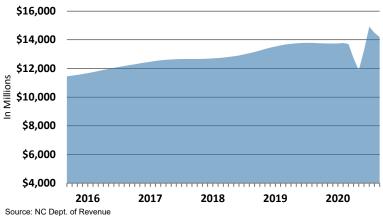
500

400

400 spuesonds 100 spuesond 100 speece 100 sp

100

0

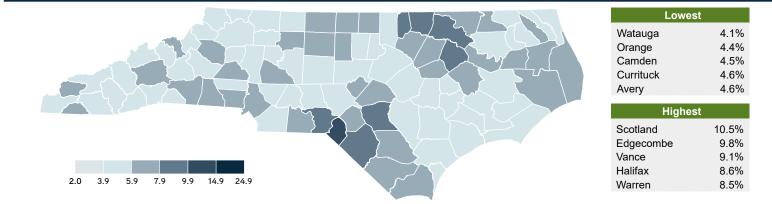


2018

2019

2020

Note: September 2020 data most current available at time of release



*All data produced in this publication are based off October 2020 figures, are generated by LEAD, and have been seasonally adjusted and/or smoothed unless otherwise stated. Dollar amounts have been adjusted for inflation using the Consumer Price Index

Source: US Dept. of Labor, ETA

2017